

The Sullivan







ELEVATION A



ELEVATION A (with stone)





ELEVATION B (with stone)



ELEVATION C




ELEVATION C (with stone)



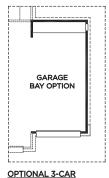




OPTIONAL SEPARATE MASTER BATH TUB & SHOWER

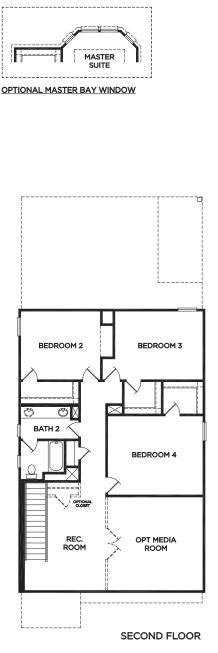


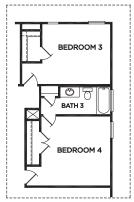




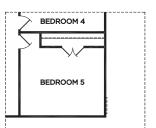
GARAGE

WALK IN CLOSET MASTER SUITE COVERED O PATIO MASTER BREAKFAST BATH Q \bigcirc 0 FAMILY ROOM KITCHEN OPTION CAB & SI UTILITY W D _±‡. GARAGE FOYER Ю PWDR PORCH FIRST FLOOR





OPTIONAL BATH 3



OPTIONAL BEDROOM 5



OPTIONAL WET BAR CABINET



OPTIONAL REC ROOM CABINET

The Sullivan

Approximate Square Footage: 2587 4 Bedrooms /2.5 Baths Large Upstairs Gameroom Optional Bathroom 3 Optional Media Room Optional Bedroom 5

RESNET. EnergySmart Builder

12/2024

